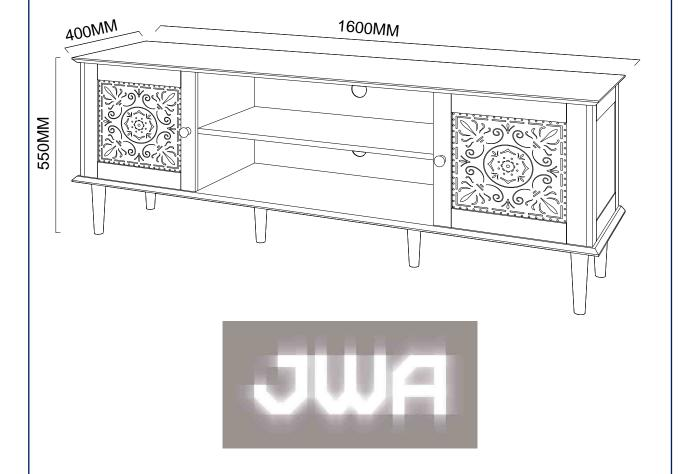
ASSEMBLY INSTRUCTION MONTGOMERY

ENTERTAINMENT UNIT

ITEM CODE 79252

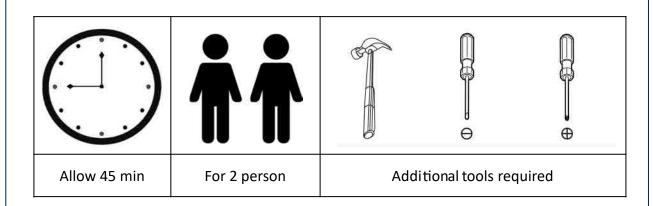


Imported by JWA Furniture Pty Ltd, Qld, Brisbane Australia. For any assistance with assembly or for missing parts please refer to your receipt

PRE-ASSEMBLY PREPARATION

Before you start:

- 1.Choose a clean, level, spacious assembly area. Avoid hard surfaces that may damage the product
- 2. Take care when lifting. Product should be assembled as near as possible to the point of use
- 3. Ensure that you have all required contents for complete assembly
- 4. Always read the assembly instructions carefully before beginning assembly.
- 5. Keep all hardware parts and packaging out of reach of small children.
- 6.Do not over tighten the screws and bolts as this may damage the threads



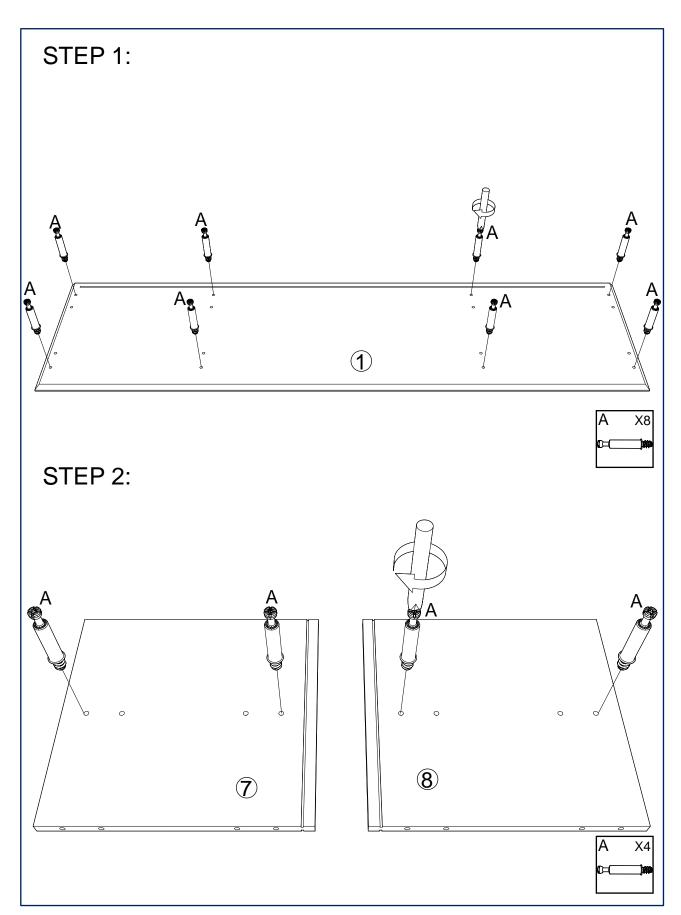


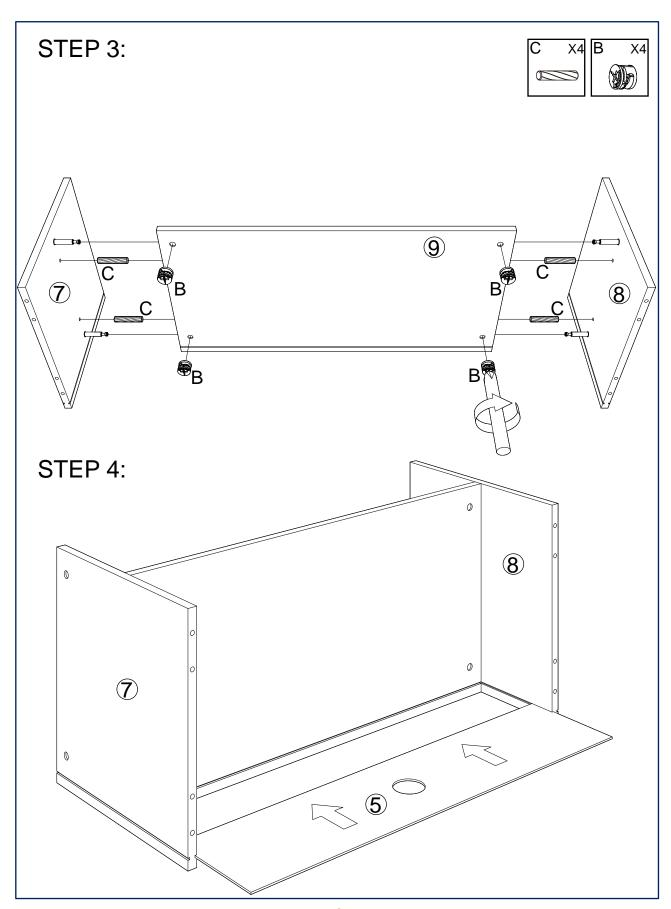
PARTS LIST

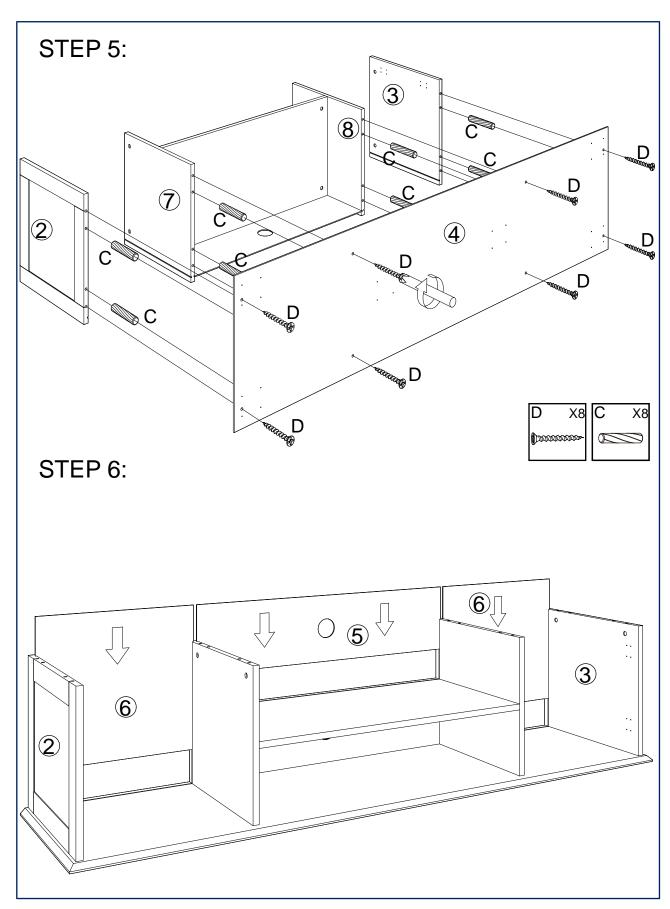
PARTS LIST

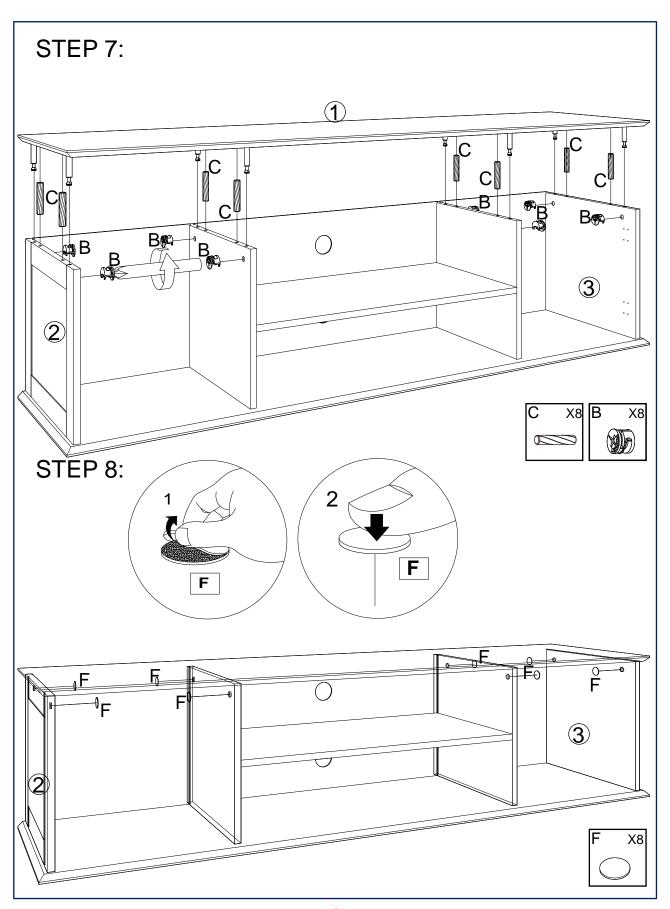
NO.	ITEM	QTY	NO.	ITEM	QTY
Α	Φ 6*35	12PCS		8	2PCS
В	Ф 15*10	12PCS	J	111111111111111111111111111111111111	2PCS
С	Ф 6*30	20PCS	K	Φ 4*14	24PCS
D	© 1000000000000000000000000000000000000	8PCS	Г	Φ 4*12	24PCS
Е		2PCS	М		4PCS
F		8PCS			
G		16PCS			
Н	∯ ∑ ⊕ 3*16	16PCS			

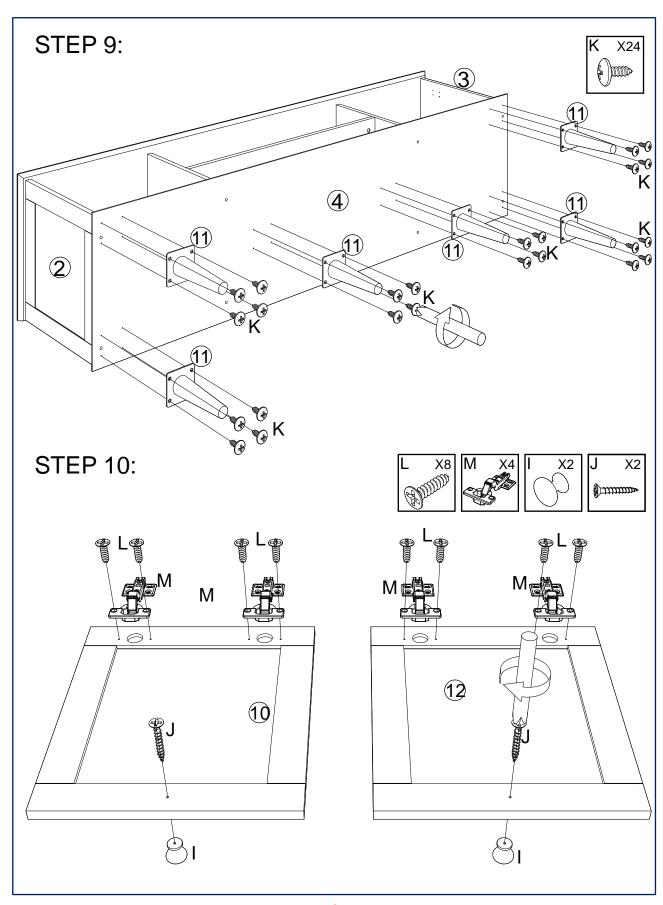
NO.	ITEM	QTY	NO.	ITEM	QTY
1	TOP PANEL	1 PC	7	LEFT MIDDLE PANEL	1 PC
2	LEFT SIDE PANEL	1 PC	8	RIGHT MIDDLE PANEL	1 PC
3	RIGHT SIDE PANEL	1 PC	9	SHELF PANEL	1 PC
4	BOTTOM PANEL	1 PC	10	LEFT DOOR PANEL	1 PC
5	BACK PANEL	2 PCS	11	LEG	6 PCS
6	BACK PANEL	2 PCS	12	RIGHT DOOR PANEL	1 PC

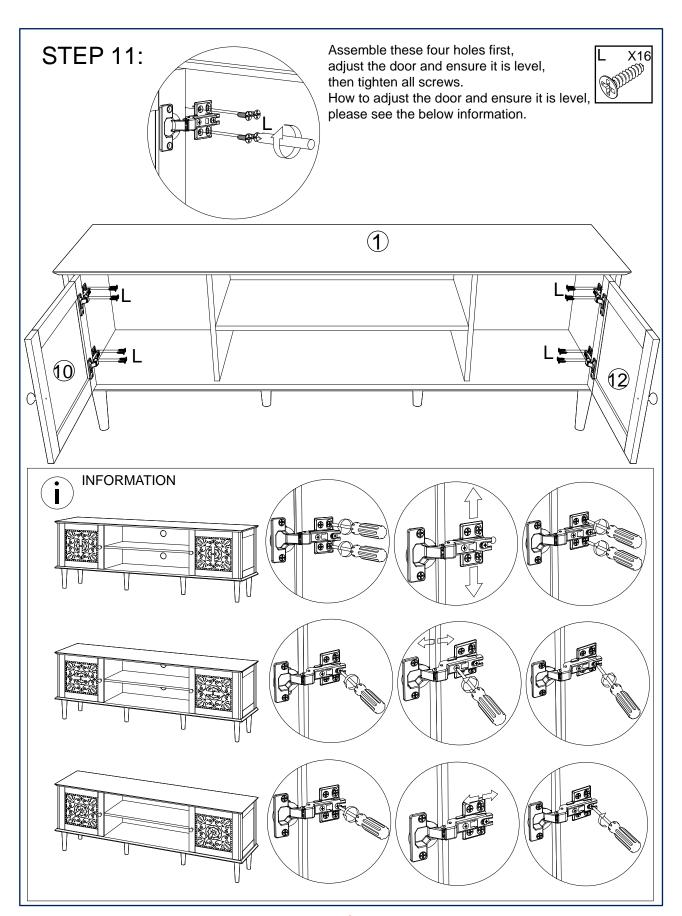


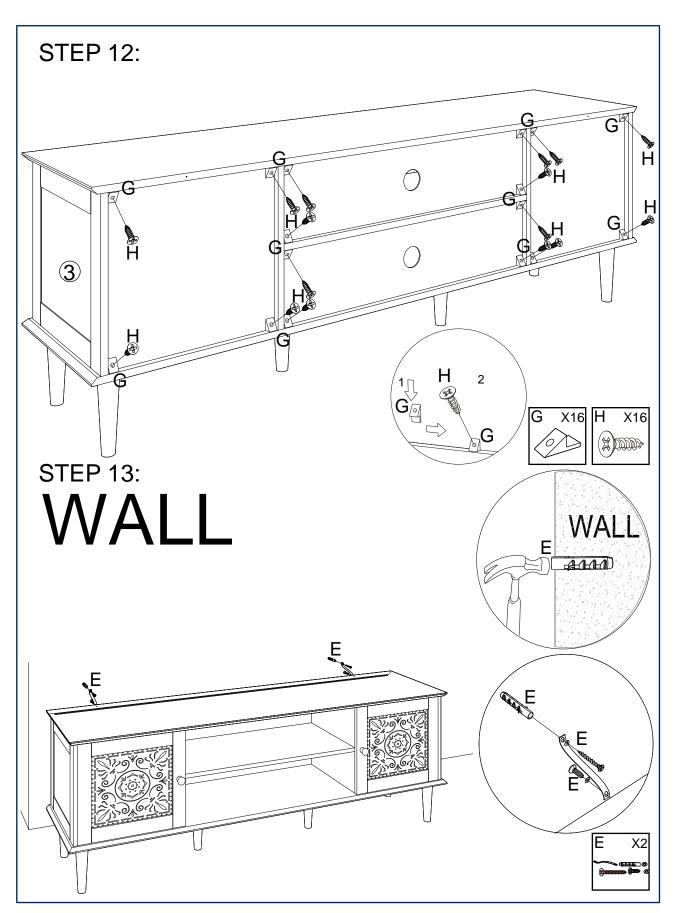








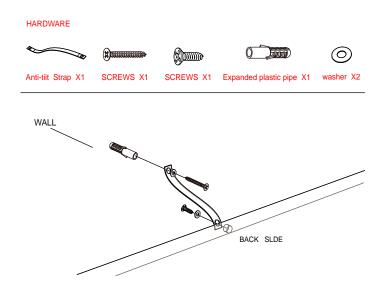




ASSEMBLY IS COMPLETE CAUTION: Always Lift Your Furniture When Moving /Relocating - Do Not Drag. Dragging Can Cause The Legs To Bend/Break.

SAFETY BRACKETS INSTRUCTIONS

- 1. Attach the strap to the furniture frame with the small screw and washer.
- Move the furniture to its final position. Attach the strap to the wall with the large screw and washer. If mounting into brick or masonry you will need to acquire wall anchors.
- Make sure that the strap is firmly attached to the wall and furniture and that the wall strap is snug.



To protect your furniture, we suggest the following:

- Avoid placing your furniture in direct sunlight.
- Do not place furniture directly under windows.
- Do not place sharp materials (knife, fork, etc.) directly onto your furniture as sharp material may scrape and damage the finish.
- Do not place material with high temperature directly onto the surface of your furniture.
- Clean up spills quickly. Water left over a prolonged period of time may cause damage. Alcohol, perfume, nail polishes, aftershave and some medication may cause severe finish damage if not cleaned immediately.
- Use a clean, soft, dry, lint free absorbent cloth to clean your furniture. Do not use any detergent as they may contain ingredients that may react and damage the finish.

NOTE: If the above care advise is not adhered to your product warranty may become void